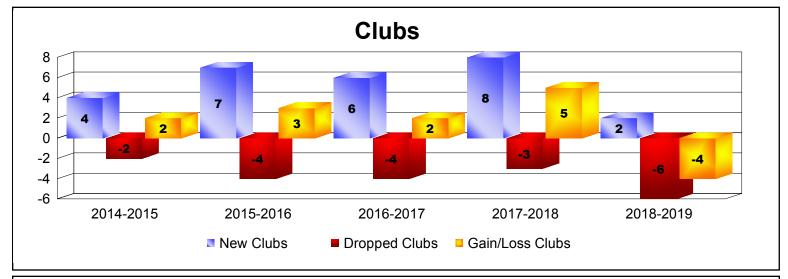
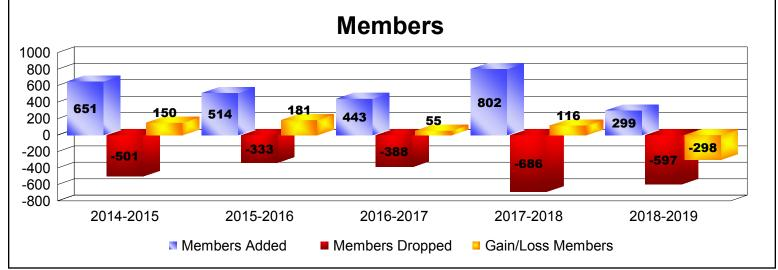
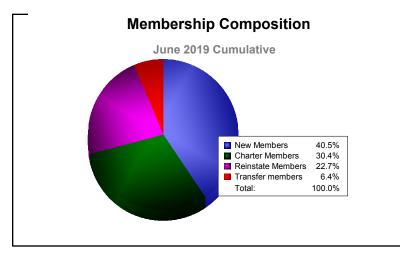
District 306 C2

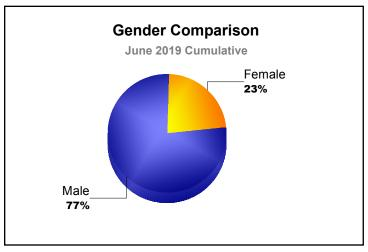
As of June 2019 Cumulative

Year	New Clubs	Dropped Clubs	Gain/ Loss Clubs	New Members	Charter Members	Reinstate Members	Transfer Members	Total Member Added	Total Members Dropped	Gain/ Loss Members
2014-2015	4	-2	2	311	213	119	8	651	-501	150
2015-2016	7	-4	3	262	203	45	4	514	-333	181
2016-2017	6	-4	2	258	161	24	0	443	-388	55
2017-2018	8	-3	5	395	233	159	15	802	-686	116
2018-2019	2	-6	-4	121	91	68	19	299	-597	-298
Average	5	-4	2	269	180	83	9	542	-501	41









MBR0065 Page 1 of 1 10/3/2019 3:09:29PM